Junior Netball Victorian Netball Association Membership (VNA)

- 1. Go to http://riddelldfnl.vic.netball.com.au
- 2. Click on **2017 Registrations Now Open**You will be taken to the RDFNL online registration form.



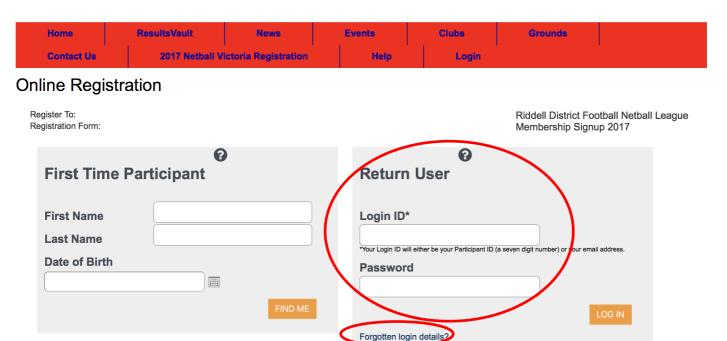
3. If you have played netball before, you can login through the **Return User** box. You will need a Login ID (which is your email address) and you will need a password.

Use your email address as your Login ID (if your email does not work you can try your VNA number). If you have your email address, but you do not know your password, type your email address in the Login ID box and click *Forgotten login details?*

An email will be sent directly to you with details on how to change your login details or create a new password.

Follow the prompts to change your password. **Return** to the RDFNL online registration form and type in your Login ID / email address and your new password and click Login.

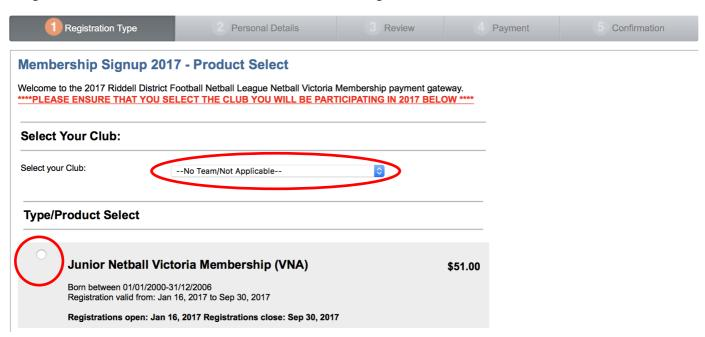
ONLY use the First Time Participant box if you have <u>never</u> played netball, anywhere, ever before.



4. When you are logged in you will see the Product Select page.

Please make sure you select the club you will be playing for in 2017.

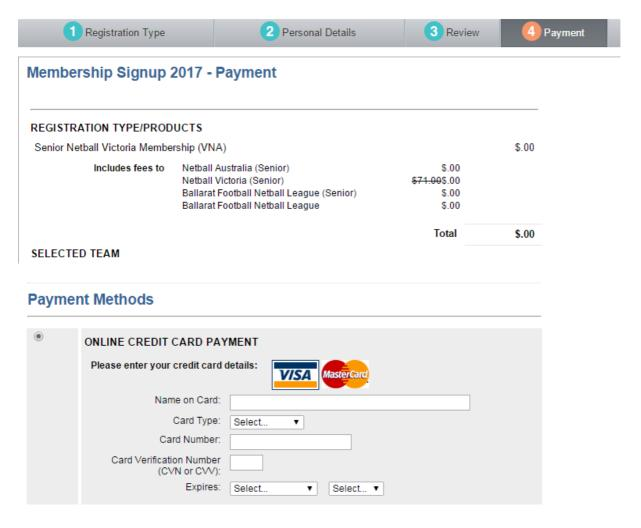
Register For Riddell District Football Netball League



- 5. Select your membership type from the list and click next. You will be taken to your Participant Details page. Please make sure that your details are correct and up-to-date. Click Next.
- 6. The next page is a preview of your personal details. Double check that everything is correct and tick the Terms and Conditions box at the bottom of the page. Click next.



The final page is the payment and confirmation page



- 7. Click Submit and Make Payment.
- 8. You will now receive an email confirming your successful registration.

 You will also receive a payment receipt. Please keep both of these emails as proof of purchase.